$\mathbf{\hat{n}}$ CollegeBoard

How to Use SSD Online

Use SSD Online to request and manage accommodations and supports for your students. See a demo of the system at https://satsuiteofassessments.articulate-online.com/p/2983185736.

Accessing SSD Online

If you already have access to SSD Online, you can use the same username and password that you used previously.

- Current SSD Coordinators: Go to <u>ssdonline.collegeboard.org</u>. Enter your existing username and password.
- New SSD Coordinators: See <u>collegeboard.org/ssdonline</u> for information on obtaining access to SSD Online.

SSD Online Dashboard

The dashboard contains a list of all students from your school who requested accommodations or supports and provides important information about their request status. It also provides links to the Pre-recorded audio (MP3) information page, Non-standard Administration Report (NAR), SSD School Testing Calendar, and other helpful links.

- Search for a student by name or SSD number. Filter the list by grade, accommodation type or status.
- Select a student's name to go to the student's profile page and see more information about the student.
- **Important**: Up to 5 accommodations will display on the dashboard. If a student requested more than 5 accommodations, you will see all accommodations on the student profile page.

SSD Online		Dashboard	Helpful Links 🗸	Pre-recorded Audio (MP3 via streaming)	Nonstandam Administration Report	
Welcome, Jason!						
Displaying Students for: All Schools	Ý					
Student Acco Select an existing student to modify their begin a new request for a student woo New Repeat Search existing students by name Showing 25 of 86 results	r current accommo s has not yet been a	dations and/or supp idded.	orts. Select "New Reg		SAA Status	u v Vefault v
Lee, Harper	CB Act	commodation title, a	ccompanying info A		In Review	
12th grade ID #000000000		commodation title, a commodation title, a			Approved Not Approved	
				leying 3 of 3		
Hosseini, Khaled	CB Act	commodation title, a	ccompanying info A		Approved	
10th grade 10 #000000000	Aci	commodation title, a	ccompanying info B		Approved	
			Disp	laying 2 of 2		

Submitting Accommodation Requests

1. Starting a request. Sign into SSD Online to start a new request. From the dashboard, select New Accommodation Request. On the next screen, select College Board Accommodation.



- 2. Add a student. Enter the first and last name of the student who is requesting accommodations and ensure that the correct school is displayed. Select **Search**.
 - a. If College Board has a record of students in your school who match the information provided, you will see a list of students. Select the correct student from the list and **Continue.**
 - b. If no students appear or the student is not listed, select Student Not Listed. Enter student information. Enter the student's name, birthdate, school, expected graduation date, gender, address, phone number and email address.

AME 1					504	NL *	
Feetha John	~		A Last Name		He	rbet H	over High School
							Char (544
howing	Pest name	~ MI :	Lastname		ste of Beth	0	55D ID Number
	100000000	and the second second				ę	and the second second
•	First name	MI	Last name		102-2000		#000000
0	First name	MI	Last name		-01-2001		4000000X
0	First name	MI	Last name	01	-09-2002		#000000X
0	First name	MI	Last name	13	-15-2000		
0	First name	MI	Last name	01	07-2000		#000000
0	First name	MI	Last name	06	-04-2002		
0	First name	MI	Last name	05	29-2001		#00000X
0	First name	80	Last name	1.00	.93.9991		

3. General information and parent consent

- a. Make sure you have the information listed on the screen. Once you start the accommodations request, you will not be able to save the information until the request is submitted.
- b. Confirm that you have parent/guardian consent (or student consent if student is 18 or over). Consent does not need to be submitted to College Board it is kept on file by the school.
- 4. Enter student information. Enter the student's name, birthdate, school, expected graduation date, gender, address, phone number and email address.

© 2020 The College Board

 $\mathbf{\hat{\nabla}}$ CollegeBoard

< Complete					.iee	e Repuise 🦂
SSD Online		Derificient	might calls v	Pre-recorded Auto (MPT-rainteering)	8 Novimiel Adventetor Report	The Calmon
Destinants / Ant Shutwell						
A	dd Studeni	t				
Car	spete the informatio	or below to start a request.	iets nanacietti." a	e required.		
94	dent smatton	Name				
		(-		
		Last Name *				
		MM/00/700111				
		School School 1				
		Expected Graduation 2	én (
		NOR*	v Tert			
		Gender*				
		Male	Female	Another		
54	dent Contact	is the student residing	noide or outside the	percent and a		
ы	ormation	Recising in 1	L Real	ting Datalor U.S.		
		Address line 1.4				

5. Enter disability. More than one disability may be selected. If the disability is not listed, select **Other.** Then select **Continue.**

Disabilities
Autism Spectrum Disorders
Autistic Disorder
Asperger's Disorder
Pervasive Development Disorder (PDD)
Psychiatric
Generalized Anxiety Disorder
Panic Disorder
Post-Traumatic Stress Disorder
Depression/Depressive Disorder
Ripplar Dicordor

6. Date diagnosed. Enter Yes or No as to whether the student was diagnosed prior to the date displayed.



 Add accommodations. For each accommodation category, select +ADD to add an accommodation from that category. Then select the specific accommodation and select Save Accommodation(s). Do the same for each category that you wish to add. When you have selected all accommodations that are being requested, select Continue.

 \mathcal{O} CollegeBoard

- a. If the accommodation is not listed, select Other.
- b. To remove or change a selection, select Edit.

Select one or more accommodations from any of the have finished selecting accommodations, click 'Conti page to go to the next step in the process.	
Extended Time	(+) Add
Request extended time for the following subjects:	
Reading	
Writing	
 Mathematical Calculations 	
Listening	
Speaking	
Extra / Extended Breaks	(+) Add
Includes requests for:	

- 8. School Plan. If the student has a school plan, select the plan type (IEP, 504 Plan, Qualified school plan, Formal written plan/program), and enter its date. Only select one plan type. Respond to the questions regarding whether the accommodations are on the school plan, the student's consistent use of accommodations in school, whether a meeting was held, the people involved in the meeting, and the information considered.
 - a. If the student does not have a school plan, select **Student does not have a plan.** For information and definitions of the different types of plans, select the **?** icon.
 - b. If the student previously had a school plan, enter **Yes** to **Is this the student's first educational plan?** and provide the previous plan type and date.
 - c. If you don't know the answers to the questions about the meeting and information considered, select I don't know.

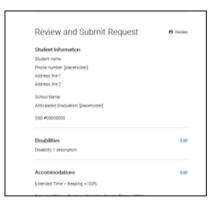
Please tell us about t	he students educational plan.
Select the student	's current educational plan from the list below * 🏾 🍘
◯ IEP	
504 Plan	
Qualified form	al plan
O Formal writter	n plan/program
O Student does	not have a plan
When did the curre	ent plan go into effect? *
Month *	✓ Year *

- Review Information. Review the information provided to make sure that it is correct. Select Edit to go a back edit your response. Select the student's next intended College Board test and enter the month and year of the intended test. Select I don't know if the student does not know what test will be taken.
 - a. If no documentation is required for College Board's review, you will see Supporting documentation

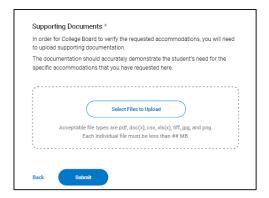


is not required for this request. Select Continue.

b. If documentation is requested, see Submitting Documentation below.



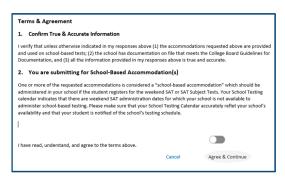
- 10. Submitting documentation. If you are asked to submit documentation for College Board's review, click Select Files to Upload to upload a file. Upload a document and select Continue. If you wish to add more than one file, click Select Files to Upload again. When you have added all of your files that you wish to include, select submit.
 - a. Several different document types can be uploaded, including pdf, doc(x), csv, xls(x) and png.
 - b. Select the link to see information about recommended documentation type. If you do not have the recommended documentation, you may provide the documentation that you have.
 - c. TIP: If you do not have documentation available to upload at the time that the request is being submitted, upload a word document stating that the documentation will be forthcoming. If documentation is requested, you will not be able to submit an accommodation request without uploading documentation. Currently, the system will not allow you to save your unsubmitted request. Please note, however, that the 7-week review period will start over when documentation is subsequently submitted.



11. **Confirm and Submit.** Read the Terms and Agreement. Confirm that you agree with the statement. Select "Agree and continue" to submit the request and return to the dashboard.



- a. You will also be notified if you have selected school-based accommodations were requested which may not be available at weekend SAT Test Centers (school) based accommodations. For information on school-based accommodations and the SSD School Testing Calendar, see accommodations.collegeboard.org/exam-administration/administrating-sat-accommodations.
- b. You will see a notification at the bottom of the screen that your request was submitted.



Changing or Removing Accommodations

Submit Additional Information

To submit additional documentation after a request has been submitted:

- Locate the student's name on your dashboard. Click on the student's name to get to the Student Profile Page. Select Actions and then select Update Documentation.
- Upload documentation, add comments (optional), and submit.
- When submitting additional information, keep in mind that submitting additional documentation for a
 pending request may delay processing, which begins on the date that documentation is complete and
 takes approximately seven weeks.

student Profile Bobiverse, Bender	19 108-04-06 使 HoLITEF HIGH SIGNOL 人 出版 06 420966481 聞 No Upcoming Control		
	Kee Account dates Request		
Student Name & Contact Information	Upcoming Registered Exams		
Phone Number ()48) 890-1024			
Address 666 Housens river dr.			
Anticipated Graduation Date Bare 66/2023			
Gender Maie			
Accommodations & Supports			
TYPE DESCRIPTION	status uroanto	ACTION	
CB Writing (Essays/Tee response) Time and one-half (+52%)	Pending 16/07/2020		
Reading Time and one-half (+50%)	Pending 10/08/2020		
Reading: Time and one-half (~50%)	Pending 10/07/2020		
Listening: Time and one-half (+50%)	Approved 10/01/2020		

Add Accommodations

 To add an accommodation to a submitted or decided request, locate the student on your dashboard. Click on the student's name to get to the Student Profile Page. From the Student Profile page, click New Request.

^{Student Profile} Vespucci, Amerigo	19 11:b. Grade ● BROAD RUN HICH SCHOOL ▲ SSD D 127714719 ■ No Upcoming Events
	New Accommodation Request
Student Name & Contact Information	Upcoming Registered Exams

- Any disability that you previously selected will be grayed out. If you wish to add another disability, select the additional disability. Select **continue**.
- The accommodations that you previously selected will be listed. Select +ADD next to the applicable accommodation category to add an accommodation.
- Continue with the request process as noted above.

Remove Accommodations

- To remove an accommodation from a submitted or decided request, locate the student on your dashboard. Click on the student's name to get to the Student Profile Page. From the Student Profile page, Remove Accommodation at the bottom of the screen. Follow the instructions on the screen and click Submit.
- Please note that the accommodations will not immediately be removed from the student's record.

Resubmitting Denied Requests

- Locate the student's name on your dashboard. Click on the student's name to get to the Student Profile page. From profile, click on Actions and Resubmit for any not approved accommodation(s). Select Continue.
- You will need to upload documentation for review. On the "Review" screen, select Select Files to Upload to upload a file. Select Continue.

Read the **Terms and Agreement** and confirm that you agree with the statement. Select **Agree and continue** to submit the request.

OCollegeBoard

student Profile Bobiverse, Bender		g9: 109: Gosée		
Student Name & Contact Inform	tive Accuston ation Upcoming Reg No spectral register	istered Exams		
Phone Number (345) 890-1324				
Address 666 Heavens river dr.				
Anticipated Graduation Date Edit 06/2023				
Gender Male				
Accommodations & Supports				
TYPE DESCRIPTION	STATUS	UPDATED	ACTION	
CB Writing (Essays/free response): Time and one-h	alf (+50%) Pending	10/07/2020	~	
Reading: Time and one-half (+50%)	Pending	10/08/2020	~	
Reading: Time and one-half (+50%)	Pending	10/07/2020	~	
Listening: Time and one-half (+50%)	Approved	10/07/2020		

Managing Accommodation Requests

Check Request Status

- Go to the dashboard and view the left column titled Status next to the student's name. There are four possible statuses:
 - Approved
 - Not Approved
 - Action Required
 - Pending
- · Click the student's name to go to the Student Profile to see more detailed information about the request.

View Decision Letters

 Go to the dashboard and view the Status column. If the status reads Approved or Not Approved, click on the student's name to get to the Student Profile page. You will see the decision letters on the top right of the Student Profile Page.

Transfer Students

- If you have a new student who has already been approved by the College Board for testing accommodations at another school, select **Transfer Student into My School** from the top right corner of the dashboard. Follow the instructions on the screen and click **Submit**.
- To remove a student from your dashboard who has left your school, click the student's name to go to the student profile page. Select Transfer Student From My School at the bottom of the screen.
 Follow the instructions on the screen and click Submit.
- Please note that the transfer will not immediately be reflected on your dashboard.

Change Graduation Date

 Locate the student's name on your dashboard. Click on the student's name to get to the Student Profile page. On the profile page, locate the student's Anticipated Graduation Date under Student Name &

© 2020 The College Board

 $\mathbf{\hat{\nabla}}$ CollegeBoard

Contact Information.

Select Edit next to Anticipated Graduation Date, and enter the new graduation date.

Student Name & Contact Information	Upcoming Registered Exams
Phone Number (345) 970-1324	
Address 666 Heavens river dr.	
Anticipated Graduation Date Edit 06/2023	
Gender Male	

Other Tasks

Nonstandard Administration Reports (NARs)

- To create a NAR, select Nonstandard Administration Report in the top right corner of the dashboard.
- You will see a second screen and may need to enter your username and password again. Select **Create Nonstandard Administration Report** and select the applicable test.
- You will be prompted to select from a list of students with approved accommodations for that exam.
- Click Create Nonstandard Administration Report when you've finished selecting students. A PDF will be generated.

SSD School Testing Calendar

- The SSD School Testing Calendar notifies College Board of the SAT weekend administrations that your school is available to test students in your school who are approved for accommodations that are not available in a test center.
- To complete the SSD School Testing Calendar, select **Test Calendar** in the top right corner of the dashboard.
- You will see a second screen and may need to enter your username and password again. Select Submit/Update School Testing Calendar. Follow the instructions on the screen.

Pre-recorded audio (MP3 via streaming)

 If you have students approved for Pre-recorded audio (also called MP3 audio), select Pre-recorded audio (MP3 via streaming) in the top right corner of the dashboard to get access the MP3 streaming application.

OCollegeBoard

• Read the information and follow the instructions on the screen.

✓	_				Jaso	n Reynolds		
SSD Online		Dashboard	Helpful Links 🗸	Pre-recorded Audio (MP3 via streaming)	Nonstandard Administration Report	Test Calendar		
Welcome, Jason!								
Displaying Students for: All Schools	~							
Displaying students for: All Schools Student Acccommodations & Supports Select an existing student to modify their current accommodations and/or supports. Select ?New Request' below to begin a new request for a student who has not yet been added. New Request								
Search existing students by nam	ne or SSD ID Q	Grade 8	9 10 11 1	2 Type CB EL	SAA Status All	•		

Go to SSD Online: <u>ssdonline.collegeboard.org</u> .

© 2020 The College Board

 $\mathbf{\hat{\nabla}}$ CollegeBoard